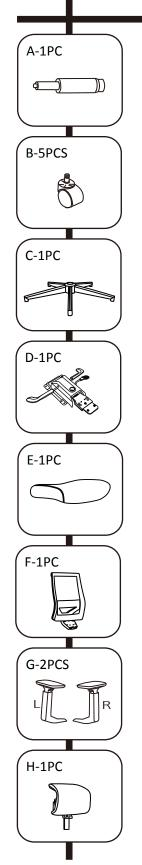
ASSEMBLY INSTRUCTIONS



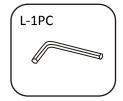
















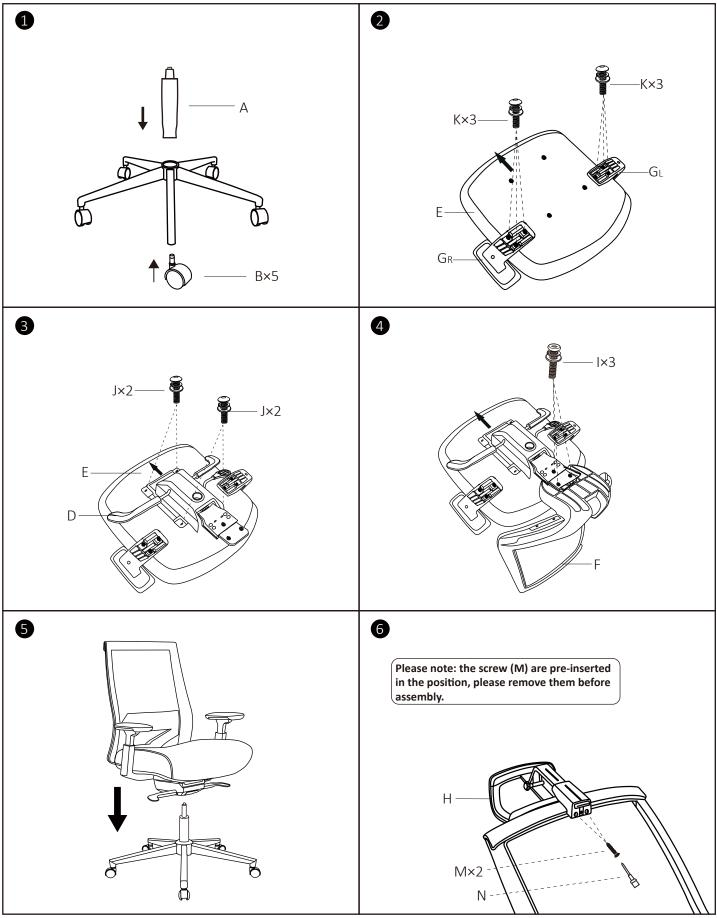
INSM001

cm			шПш	шш	шПш	ШПП	шПпп		ШШ	
	1	2	3	4	5	6	7	8	9	10
Inni	ııılını	milin	ımlm	ımlım	milim	milmi	mlmi	mlum	nulnn	luul

DO NOT TIGHTEN BOLTS FULLY UNTIL YOU HAVE COMPLEDTED ASSEMBLY..

DO NOT USE A POWER DRILL TO TIGHTEN THE SCREWS.

TIGHTEN BY HAND WITH THE ALLEN KEY PROVIDED.



WARNING

- DO NOT STAND ON THIS CHAIR.
- DO NOT STAND ON THIS CHAIR.
 DO NOT USE THIS CHAIR AS A STEP LADDER.
- USE THIS PRODUCT FOR SEATING ONE PERSON AT A TIME ONLY.
- DO NOT USE THIS CHAIR UNLESS ALL BOLTS, SCREWS AND KNOBS ARE FIRMLY SECURED.
- AT LEAST EVERY 6 MONTHS ,CHECK ALL BOLTS, SCREWS AND KNOBS TO BE SURE THEY ARE TIGHT.
 IF PARTS ARE MISSING, BROKEN, DAMAGED OR WORN, STOP USING THIS PRODUCT UNTIL REPAIRS ARE MADE USING FACTORY AUTHORISED PARTS.
- FAILURE TO FOLLOW THESE WARNINGS COULD RESULT IN SERIOUS INJURY.

